Cutting Strategy: Opposites


The whole block is cut from half light fabrics and half dark fabrics. When block opposites are side by side the shapes alternate

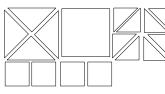
light, dark, light, dark etc.

2 Color Opposite Pairs










Shape(s) Whole Block 24 Blocks Whole Block

Fabrics Copies 12

12

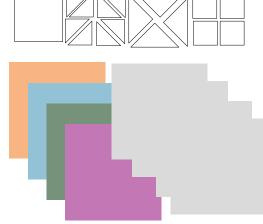
Purple Light Gray

Scrappy Opposite Pairs









24 Blocks

Shape(s) Whole Block Whole Block

Copies 12 12

Fabrics Collection of 12 colored fabrics Light Gray

Super Scrappy Opposite Pairs




Same pattern color/same background color within each block.



Mix up all pattern shapes.



Mix up light pattern/dark BG. Mix up dark pattern/light BG.





Mix up all light shapes or mix up all dark shapes.



Mix up all shapes.



24 Blocks

Shape(s)




Whole Block Whole Block

Copies

12

12



<u>Fabrics</u>
Collection of 12 colored fabrics
Collection of 12 light fabrics

LaserCutMyQuilt.com